# Mathematical Modeling of Solid Oxide Fuel Cell and Gas Turbine Hybrid System for Enhancing Thermal Performance

Smita Sharma<sup>1</sup>, R. S. Mishra<sup>2\*</sup>

<sup>1</sup> Laser Science and Technology Centre (LASTEC), DRDO, Metcalfe House, New Delhi, India

<sup>2</sup> Department of Mechanical Engineering, Delhi Technological University, Delhi, India

## **Article Info**

## Abstract

Article history: Received 20 January 2016 Received in revised form 10 February 2016 Accepted 28 February 2016 Available online 15 March 2016

## Keywords

Gas Turbine, Solid Oxide Fuel Cell, Energy Fuel cell systems are environment friendly. It is a clean energy generator but it has a low efficiency when it is used alone. Gas turbine also has a lower efficiency around 30% when working alone. Hybrid system is the combination of gas turbine and fuel cell to achieve a higher efficiency around 60-70%. The fuel cell generates the major portion of the plant power output and the gas turbine generates a fraction of total power output. The major advantage of fuel cell is that it is not a heat engine so its efficiency can be 100 % as it is not limited by the Carnot efficiency. Solid oxide fuel cell (SOFC) combined with gas turbine (GT) hybrid plants produce 50 times less nitrous oxide than current conventional gas turbine and 75% less carbon dioxide than coal- fired power plants. This type of hybrid system has a wide application such as decentralised electricity supply in houses and buildings, heat and cooling energy. The present paper includes reviews of the work done in the field of SOFC/GT hybrid system, mathematical modelling using Methane as a fuel to the hybrid system is presented and future scope of work is discussed.

# **1.** Introduction

There is an ongoing energy crisis due to increasing use and diminishing resources of fossil fuels and another factor is environmental issues such as emission and global warming due to which people are thinking about renewable energy sources and highly efficient energy conversion system. Fuel cells have the potential for high energy conversion. The latest type and probably the best suited for central power generation is the solid oxide fuel cell (SOFC). These cells use a solid ceramic electrolyte of yttrium zirconium which the operating temperature ranges from about 600 to 1000 °C. Hybrid system uses a high temperature fuel cell and gas turbine to achieve higher overall performance than a single mode power plant. Heat can be recovered from the high temperature exhaust gas and used to drive a gas turbine. In the gas turbine exhaust gases expand and produces additional power. This hybrid system is a combination of two systems. One is gas turbine which acts as a heat engine. The other one is fuel cell which is a non heat engine. The efficiency and the performance of this hybrid system are far better than provided by either system alone. Basically in this hybrid system coupling of fuel cell and gas turbine is performed for power generation. Coupling can be performed by two methods by indirect method or integration of a micro gas turbine and SOFC by a heat exchanger and by direct method or integration of micro gas turbine and fuel cell directly.

## 2. Literature Review

Feasibilities of SOFC/GT hybrid systems have been investigated by numerous researchers. R. A. Roberts and J. Brouwer [1] compared and presented the Results of the dynamic model and experimental data gathered during the operation and testing of the 220kW SOFC/GT at the National Fuel Cell Research Center. Shinji Kimijima and

**Corresponding Author**,

**E-mail address:** professor\_rsmishra@yahoo.co.in **All rights reserved:** http://www.ijari.org

Nobuhide Kasagi[2] investigated a conceptually designed 30 kW capacity SOFC/GT hybrid micro generation system and Result shows that variable speed mode is more advantageous to performance degradation under pert load condition . Denver F. Cheddie, Renique J Murray [3] developed a thermo-economic model for the hybrid power plant, and predicts an optimized power output of 20.6 MW at 49.9% efficiency. Sordi, E. P. da Silva, A. J. M. Neto, D. G. Lopes, C. S. Pinto, P. D. Araújo[4] presented a methodology to simulate a small-scale fuel cell system for power generation using biomass gas as fuel. The comparison with the efficiency of simple gas turbine cycle and regenerative gas turbine cycle shows the superiority of SOFC for the considered electrical power range. Leto, Celidonio Dispenza, Angelo Moreno, Antonio Calabr'o [5] performed the steady state simulation of the Hybrid System shown that the efficiency both of the Electrochemical Unit and of the whole Hybrid System can be higher than that of gas -steam turbine conventional power plant. The overall electrical efficiency could reach a very high value (up to 60%) and total efficiency could be over 70% including the contribution due to heat recovery. Sivan Kartha, Thomas G. Kreutz, and Robert H. Williams [6] calculated the total system efficiency of a power plant in which the fuel cell accounts for approximately three quarter of the generated power (149 kW) and the gas turbine one quarter (50 kW) based upon electrical output of the design. It was calculated to be 43.4%. Senthil V. Vannivedu Umapathi, Kiran Rao Bhimma and Parchuri M. V. Subbarao[7] successfully modeled methane fed hybrid SOFC-GT power generation system of 1.25 MW capacities. It has been demonstrated that SOFC-GT can achieve 60% net electrical efficiencies. Xiao-Juan Wu, Qi Huang Xin-Jian Zhu [8] proposed a least square support vector machine (LS-SVM) identification model based on a improved particle swarm optimization (PSO) algorithm to describe the nonlinear temperature dynamic properties of the SOFC/MGT hybrid system. A

SOFC/MGT physical model is established via Simulink toolbox of MATLAB6.5. Compared to the conventional BP neural network and the standard LS-SVM, The simulation results show that the modified LS-SVM model can efficiently reflect the temperature response of the SOFC/MGT hybrid system. Rama S.R. Gorla, Shantaram S. Pai and Jeffrey J. Rusick [9] performed a probabilistic analysis of SOFC/GT hybrid system. The cycle achieved a thermal efficiency of 64.1 percent at a pressure ratio of 14. The specific power output was found to be 520 W/kg s. Said Al-Hallaj, Fuad Alasfour, Sandeep Parekh, Shabab Amiruddin, J.Robert Selman, Hossein Ghezel-Ayagh[10] proposed and investigated a novel concept for integrating fuel cells with desalination systems . Results indicate that such hybrid system could show a 5.6% increase in global efficiency. Bang-Møller Christian, Rokni Masoud [11] presented a system level modelling study of three combined heat and power systems based on biomass gasification. By combining the SOFC and MGT, the unconverted syngas from the SOFC is utilized in the MGT to produce more power and the SOFC is pressurized, which improves the efficiency to as much as 50.3%.

A clean method of power generation is electrochemical extraction of energy from hydrogen via fuel cell. This technology is very suitable for a post fossil fuel based energy economy. But transition from the fossil fuel to hydrogen based system will take time and it is complicated also. There are various types of fuel cell in which solid oxide fuel cell is well suited. The operating temperature of SOFC is very high which facilitates the combination with gas turbine to reach electrical efficiencies beyond the limitations of conventional technologies. Fuel cell is well suited for distributed power generation as it can achieve higher efficiency even for small units. An experimental investigation of this system for design and performance evaluation is very expensive so mathematical modelling of the system and its simulation proves to be inexpensive. In present paper Mathematical modelling is presented for SOFC/GT hybrid system.

# 3. System Configurations

A schematic diagram of the tubular SOFC/GT hybrid power system using methane as fuel is given in Fig.1. The compressed methane is heated in heat exchanger. In the internal reformer, methane is reformed by using steam and heat from the SOFC. Reforming reaction is as follows:  $CH_4 + H_2O = CO + 3H_2 \& Co + H_{20} = CO_2 + H_2$ 

The Productions of reforming reaction are then fed to anode of SOFC. Ambient air is compressed by a compressor which is driven by a turbine and then heated in the heat exchanger by the hot gas stream from the turbine exhaust. The hot, high-pressure compressed air is then fed to the cathode section of SOFC. Natural gas and air are streamlined and passes through the anode and cathode sections respectively. The electrochemical reaction results into production of electrical energy and heat. The heat used to reform the natural gas and partly used to heat up the feedstock gases. The high temperature and pressure combustion products are channelled to turbine. In turbine, expansion occurred and pressure and temperature are reduced. The specification of hybrid system components are given in Table 1. The turbine outlet has high temperature and it can be used for increasing of compressor outlet in heat exchanger. Fuel cell electrochemical reaction is as

 $\frac{1}{2}$  O2+2e<sup>-</sup>=O<sup>-2</sup> Cathode H<sub>2</sub>+O<sup>-2</sup>=H<sub>2</sub>O+2e<sup>-</sup> anode

H<sub>2</sub>+1/2O<sub>2</sub>=H<sub>2</sub>O Overall reaction

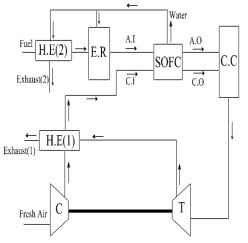


Fig: 1. Schematic Diagram of the Tubular SOFC/MGT Hybrid Power System [14] Table: 1. Specification of the hybrid SOFC/MGT system

[14]			
Fuel Inlet	20	SOFC	800
Temperature (°C)		Temperature (°C)	
Fuel Inlet	300	SOFC Pressure	300
Pressure (kpa)		(kpa)	
Air Inlet	20	Air Inlet Pressure	100
Temperature(°C)		(kpa)	
Cell Area (cm <sup>2</sup> )	130	Number Of Cells	120
External	80	Air Stoich	6
Reformer			
Efficiency (%)			
Internal Reformer	80	Combustor	98
Efficiency (%)		Isentropic	
		Efficiency%	
Compressor	87	Combustor	4
Isentropic		Pressure drop%	
Efficiency%			
Turbine	89		
Isentropic			
Efficiency (%)			

# 4. Over-potentials in SOFC

Due to irreversibility in the cell operation, the cell voltage, V, is always lower than reversible voltage E. This difference termed polarization and is the sum of three types of losses including, activation, ohmic and concentration.

## (1) Activation Losses:

The energy barrier between the electrode and electrolyte results in a loss known as activation loss,

significant at low currents. The activation overvoltage is calculated using the Butler–Volmer equation [12],  $i=i_0[exp(\alpha nF/RT xV_{act})-exp(-(1-\alpha)nF/RTx V_{act})]$  $V_{act}=RT/Fxsinh^{-1}(i/i_0)$ 

Where  $\alpha$  is the charge exchange constant and  $i_o$  is the exchange current density.

#### (2) Ohmic Losses:

The ohmic losses are calculated from following equation:

Vohm=IΣj[Ajexp(Bj/T)xδi]/Asj

A, B,  $\delta$  are the constants which can be taken from [13],

#### (3) Mass Concentration Losses:

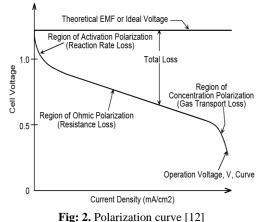
 $V_{con} = (RT/2F)ln(1-i/i)$ 

Where i is the current in the fuel cell and il is the limiting current in that cell. Vcell = E - Vohm - Vconcetration - Vactivation

#### $P_{SOFC} = nIVcell$

Then the net power from the hybrid SOFC/MGT system is determined by

Pnet + PSOFC + Pturbine + Pcompressor



# 5. Result

The effects of pressure of the cell voltage are shown in Fig.3.Improvment in the yield of the cell at higher current densities is clearly visible from the figure. By increasing the fuel mass flow rate, the output current value of the fuel cell increases therefore output power of the cell will be reduced. By increasing the fuel flow rate and therefore flow rate passing through the turbine, the power will increase.

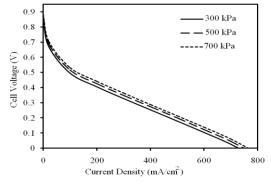
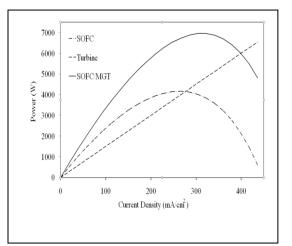
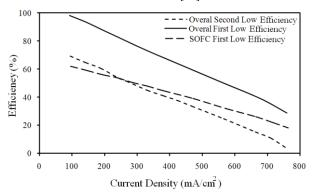


Fig: 3. Polarization Curve at Different Current Density [14]



**Fig: 4(a).** Power produced by SOFC/MGT at different current densities. [14]



**Fig: 4(b).** Efficiency produced by SOFC/MGT at different current densities [14]

#### 6. Conclusions

In this paper, a review study was performed to assess various SOFC/GT hybrid systems. Effect of parameters on performance of a hybrid SOFC/MGT power system was observed. The parameters studied include temperature, pressure, the cathode flow rate, the anode flow rate, and percentage of fuel use. Power production and the first and second law efficiencies of the hybrid SOFC/MGT systems were observed from the literature. It is observed that simulation methods to simulate the SOFC/GT hybrid system are few. It is required to develop a mathematical model and simulate that model by using suitable simulation software.

#### References

- R. A. Roberts, J. Brouwer, Dynamic Simulation of a Pressurized 220kW220kW Solid Oxide Fuel-Cell–Gas-Turbine Hybrid System: Modeled Performance Compared to Measured Results, J. Fuel Cell Sci. Technol 3(1), 18-25
- [2] Shinji Kimijima, Nobuhide Kasagi, Performance Evaluation of Gas Turbine-Fuel Cell Hybrid Micro Generation System", ASME Turbo Expo, 2002, 3–6, Amsterdam, The Netherlands
- [3] Denver F. Cheddie, Renique J Murray, Thermoeconomic modeling of an indirectly coupled solid

oxide fuel cell/gas turbine hybrid power plant, Journal Of Power Sources 195(24), 2010, 8134-8140

- [4] A. Sordi, E. P. da Silva, A. J. M. Neto, D. G. Lopes, C. S. Pinto, P. D. Araújo, Thermodynamic Simulation of Biomass Gas Steam Reforming for A Solid Oxide Fuel Cell (SOFC) System, Brazilian Journal of Chemical Engineering, 26(04), 2009, 745 755
- [5] Luigi Leto, Celidonio Dispenza, Angelo Moreno, Antonio Calabr`o, Simulation Model of a Molten Carbonate Fuel Cells - Microturbine Hybrid System, Applied Thermal Engineering, Elsevier, 31(6-7), 2011
- [6] Sivan Kartha, Thomas G. Kreutz, Robert H. Williams, Small scal biomass fuel cell/Gas turbine power systems for rural areas, Energy for sustainable Development, 4(1), 2000
- [7] Senthil V. Vannivedu Umapathi, Kiran Rao Bhimma and Parchuri M. V. Subbarao, Performance Analysis of Hybrid Solid Oxide Fuel Cell - Gas Turbine Power Generating System, The 2<sup>nd</sup> Joint International Conference on, Sustainable Energy and Environment (SEE 2006), 21-23 November 2006, Bangkok, Thailand
- [8] Xiao-Juan Wu, Qi Huang Xin-Jian Zhu, Thermal modelling of a solid oxide fuel cell and micro gas turbine hybrid power system based on modified LS-SVM, International journal of hydrogen energy 36:885-892, 2011

- [9] Rama S.R. Gorla, Shantaram S. Pai, Jeffrey J. Rusick, Probabilistic Analysis of Solid Oxide Fuel Cell Based Hybrid Gas Turbine System, NASA/TM—2003-211995, GT–2003–38046, 2003
- [10] Said Al-Hallaj, Fuad Alasfour, Sandeep Parekh, Shabab Amiruddin, J.Robert Selman, Hossein Ghezel-Ayagh, Conceptual design of a novel hybrid fuel cell/desalination system, Elsevier, Desalination, 164, 19–31
- [11] Bang-Møller Christian, Rokni Masoud, Thermodynamic Performance Study of Biomass Gasification, Solid Oxide Fuel Cell and Micro Gas Turbine Hybrid Systems, Energy Conversion and Management, 51, 2010, 2330-2339
- [12] J. Larminie, A. Dicks, Fuel Cell Systems Explained, John Wiley, NewYork, 2000
- [13] F. Calise, Dentice d'Accadiaa, M. Palomboa A., L. Vanolib, Simulation and exergy analysis of a hybrid Solid Oxide Fuel Cell (SOFC)–Gas Turbine system, Journal of power sources, 158, 2006, 225-244
- [14] Ahmad Tahmasebi, Ahmad Sedaghat, Rasool Kalbasi, Mahdi Moghimi Zand, Performance assessment of a hybrid fuel cell and micro gas turbine power system, Energy Equipment and Systems, *1*, (2013), 59-74